

Nonqualified deferred compensation plans

# Trends in Nonqualified Deferred Compensation

2017 research results, published March 2018

# Insight through the lens of employers and their key employees

10th annual nonqualified deferred compensation plan study conducted by Principal®

The latest research results provide timely statistics and trends on deferred comp plans through the lens of both plan sponsors and participants.



# This report can help you benchmark against your peers and gain valuable insights. Here's what you'll find:

Key findings in this year's study	. 1
Top reasons the plan is valued	. 2
What the trends tell us	. 3
Employers: Statistics and insights	. 4
Employees: Statistics and insights	6
Behind the scenes	8

### Share the research and get more, all online | principal.com/nqresearch

These research results — and much more — are all available online, at your fingertips. Watch videos, download infographics and share the insights with your employees, peers and financial advisors.

# Key findings in this year's study

#### What employers said



**Competitive benefits are key.** The race to recruit and retain key employees is intensifying, making competitive benefits more vital than ever. In fact, it's

the new top reason plan sponsors are offering the plan, and it's been on the rise since 2014. Other top reasons, showing steady results, include allowing participants to save more than qualified limits and using the plan as a retention tool. The rising value placed on benefits supports the reality that top talent is scarce and the market is competitive. A deferred comp plan provides a unique benefit that helps employers attract, reward and keep their key employees.

Simplicity, efficiency and flexibility are critical. And the deferred

### "We're in a battle for key talent." -Employer<sup>1</sup>

comp plan is meeting that need. When plan sponsors anticipate what changes they'll be making, expanding available investment options and eligible participants rose to the top.

The role of the financial professional is important. New findings give insight on the role of the financial professional and where their value is needed most. Employers said they want to rely on them most for information on regulatory changes, initial plan set up, and participant education and advice.

#### What key employees said



**It's all about retirement.** The trend continues to show the plan is important in helping participants reach their retirement goals. In fact, progress toward their

retirement savings goal continues to be the primary reason to participate, and plays the largest role in deciding how much to contribute.

The income bridge strategy is a popular approach in retirement. New this year, we found that half plan to use this source of income in their early years of retirement. It's a strategy that allows other retirement income, like Social Security, 401(k) and personal savings, to grow or be held until age-based limits are met.

Employer match and affordability impact

**participation.** Employer match continues to play a large role in key employees' decisions to participate. More than half say an improved employer contribution or match would make the plan more appealing. For those that don't participate, the most common reason was because they didn't feel they could afford to defer income, not because they don't see the value of the plan.

They're more confident in their retirement savings. Based on their current retirement savings, over eight in 10 key employees report confidence in retirement readiness. And almost three of those 10 state they're very confident.

"It's the best option for me to save for retirement at this time. Especially with the employer contributions."

- Survey participant<sup>1</sup>

<sup>&</sup>lt;sup>1</sup> This is not a paid advertisement. The plan participant participated in a nonqualified deferred compensation plan through his/her employer with plan administrative services provided by Principal<sup>®</sup>. The plan participant is not affiliated with any company of the Principal Financial Group and the views and opinions expressed are his/her own.

## Top reasons these plans are valued

### Employers

- Competing in the battle for key talent. The top two features that plan sponsors rank as most important are the ability to compete in the battle for key talent and to give those employees a way to save in excess of qualified plan limits.
- 2 Employer contributions are important, though optional. Over half (53%) of employers choose to make contributions to key employees' plans. Retaining key employees and restoring the company's qualified plan contributions are the leading reasons why employers choose to make contributions.
- 3 Decision-making resources are valued. Information about investment performance and plan options are what employers find most valuable in helping key employees make plan decisions. Over the next year, employers say their most likely plan change will be to offer different investment options, followed by expanding the number of eligible employees.
- 4 Plan design matters. Most employers annually review design elements to help ensure the benefit is still meeting organizational needs.

### **Employees**

- **1 It's still about saving for retirement.** The ability of deferred comp plans to help key employees save for retirement continues to be the most important role of the plan and a main reason for participating.
- 2 Retirement income source. Half of participants view the plan as a source of income to be spent down during the early years of retirement. More than 20% of participants say that the plan will provide 25% or more of their retirement income. One in ten participants view the plan as their number one retirement income source.
- 3 Flexibility in deciding how much to defer. The top factors key employees consider when determining an annual compensation amount to defer into the plan are progress toward saving goals, personal tax rates and current income needs.
- 4 **Contributions from employers drive behavior.** In 2017, 40% of participants say their employers make discretionary contributions on their behalf. And more than eight in 10 participants with an employer-match contribute enough to get the maximum match.

## What the trends tell us

## Competitive benefits are more important than ever

There's been a steady and significant increase in plan sponsors citing competitive benefits as an important factor in deciding to offer the plan. In fact, for the first time, it became the #1 reason. Meanwhile, the other top two reasons have shown a steady level of importance.

## Employers are extending the benefits of the plan

Plan sponsors are showing continued increase in changes that increase the value of the plan for more employees. There's a steadily increasing interest in expanding eligibility and allowing participants to defer more. That's another sign that employers are focused on competitive benefits and using the plan to attract and keep top talent.

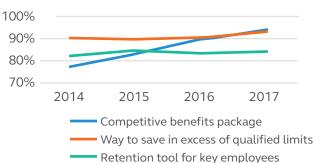
## Key employees see more value in pre-tax deferrals

There's been a significant increase in employees citing tax rate management as a major reason to increase future deferral amounts. Saving money for retirement remains the most popular reason for deferral increases.

## Retirement is still the number one reason for participating

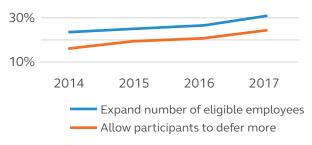
Despite the tax environment, changes in economy or any external factors, meeting retirement goals still tops the list of reasons key employees participate in the plan.

### Total importance for top reasons to offer the plan

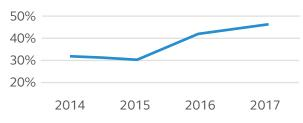


### Total likelihood of making these

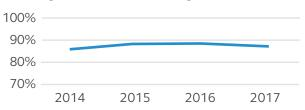




Manage income tax rate cited as major reason for deferral increases



### Total importance of the plan in reaching financial retirement goals

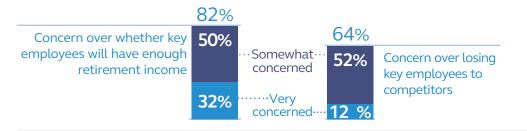


# Employers: Statistics and insights

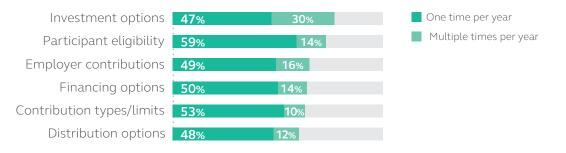
#### Top reasons why plan sponsors offer deferred comp plans:



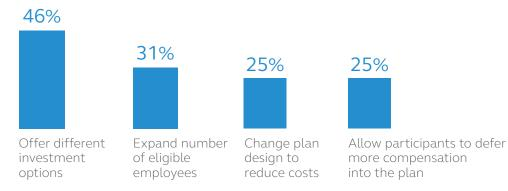
#### Importance of the plan for retirement and retention:



#### Frequency that employers review the plan to identify needed changes:



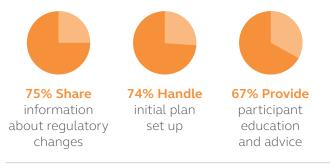
#### Changes plan sponsors are most likely to make to their plan:





#### Factors that build satisfaction with plan record-keeper:

#### How employers expect financial professionals to play the largest role:



#### Most valuable resources plan sponsors want to give participants:

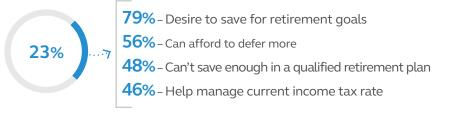
49%	Investment performance information		
32%	Information about plan features		
<b>29</b> %	Tools and calculators to help determine how much to defer		

# Employees: Statistics and insights

#### Participants consider a deferred comp plan most important in:



#### Participants are planning to increase contributions:



#### **Expected retirement income** by deferred comp plan participants:



of participants anticipate the plan will provide **10-24%**  21% of pa antic plan 25%

of participants anticipate the plan will provide **25% or more**  of participants view the plan as their **number one income source** 

10%

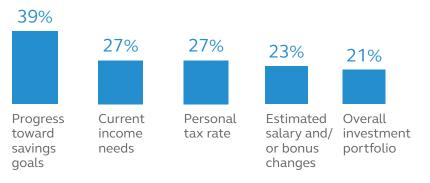
#### Main reasons for participating in a deferred comp plan:

64% Save for retirement





#### Very important factors for participants in determining deferral amounts:



Likelihood of recommendation to participate:

**of participants** would recommend the plan to other eligible employees.<sup>2</sup>

**Retirement income spending strategy:** 

50% of participants will use income from this plan first in retirement, before other savings

#### Employer contributions to participant accounts:

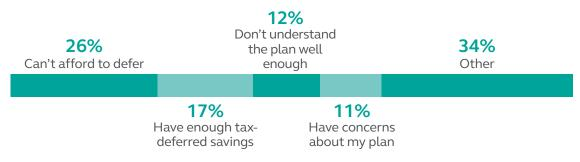


Participants with employers making discretionary contributions



Participants with employers matching their deferrals

#### Reasons eligible employees don't participate:



I need the nonqualified plan to be able to save any significant amount automatically and tax free.

- Survey participant<sup>1</sup>

<sup>2</sup> Significant increase over 2016 results.

# Behind the scenes

### Employer profile

Characteristics of plan sponsors who responded to the survey:

Median number of employees	400
Median number of employees eligible to participate in the plan	15
Median number of years offering the plan	10
Provide a company contribution	53%

Characteristics of all plan sponsors of a Principal nonqualified deferred comp plan:

Not-for-profit organization	31%
For profit organization	69%
In business for 25 years or more	62%
Median number of employees	400

### Employee profile

Characteristics of participants who responded to the survey:

Size of employer	501 - 1,000 employees
Salary range	\$150K-<\$300K

Characteristics of all participants in a Principal nonqualified deferred comp plan:

Annual employee income	30% <\$150k		48% \$150k - <\$300k
2017 actual plan	34%	32%	19%
balances³	<\$25k	\$25k - \$100K	\$100k - <\$250K
2017 actual plan	33%	36%	17%
contributions <sup>4</sup>	<\$10k	\$10k-<\$25k	\$25k - <\$50k

### About the survey

Between July 24 and August 14, 2017, Principal conducted an online survey with employers having existing nonqualified defined contribution plans and key employees who were eligible to participate in a nonqualified plan with Principal. A total of 315 completed surveys were received from employers and 2,926 from key employees.

<sup>3</sup> As of June 1, 2017

<sup>4</sup> As of December 31, 2017

# Our leadership strengthens your benefits

You can trust our expertise and leadership. In addition to being the No. 1 provider of nonqualified deferred comp plans<sup>5</sup> and a leading provider of defined contribution plans<sup>6</sup>, we've been providing deferred comp solutions for more than 25 years and have over 75 years of retirement plan experience.

A member of the FORTUNE 500<sup>®</sup>, Principal has \$668.6 billion in assets under management<sup>7</sup> and serves 22 million customers worldwide<sup>8</sup>. Our employees are passionate about helping people and companies build, protect and advance their financial well-being. You can count on us to offer innovative ideas and real-life solutions that help make financial progress possible for clients of all income and portfolio sizes.

<sup>5</sup> Based on total number of NQDC plans, PLANSPONSOR 2017 NQDC Buyer's Guide.

- <sup>6</sup> Based on recordkeeping plans, PLANSPONSOR Recordkeeping Survey, June 2017
- <sup>7</sup> As of December 31, 2017
- <sup>8</sup> As of September 30, 2017

Willia Mista



For complete research results and more information, visit **principal.com/nqresearch**.



#### principal.com

Principal National Life Insurance Company and Principal Life Insurance Company, Des Moines, Iowa 50392-0001

Insurance products issued by Principal National Life Insurance Co. (except in NY) and Principal Life Insurance Co. Plan administrative services offered by Principal Life. Securities offered through Principal Securities, Inc., 800-247-1737, Member SIPC, and/or independent broker/dealers. Principal National, Principal Life and Principal Securities are members of the Principal Financial Group®, Des Moines, IA 50392.

#### Not FDIC or NCUA insured

May lose value • Not a deposit • No bank or credit union guarantee Not insured by any Federal government agency Principal, Principal and symbol design and Principal Financial Group are trademarks and service marks of Principal Financial Services, Inc., a member of the Principal Financial Group.

BB10711-08 | 04/2018 | 452930-042018 | ©2018 Principal Financial Services, Inc.